

Towards more accurate $B_{(s)} \to \pi(K)$ and $D_{(s)} \to \pi(K)$ form factors

Logan Roberts,^{a,*} Chris Bouchard,^a Olmo Francesconi^a and Will Parrott^b

^aUniversity of Glasgow,

University Avenue G12 8QQ, Glasgow, United Kingdom

^b York Uiversity, Toronto,

4700 Keele St, North York, ON M3J 1P3, Canada

E-mail: 1.roberts.1@research.gla.ac.uk, chris.bouchard@glasgow.ac.uk, olmo.francesconi@glasgow.ac.uk, parrott@yorku.ca

We present progress on the calculation of scalar, vector, and tensor form factors for the following meson decays: $B \to \pi$, $B_s \to K$, $D \to \pi$ and $D_s \to K$. This calculation uses the MILC HISQ gluon field ensembles with HISQ valence quarks. We generate ensembles of correlator data with varying lattice spacings, some as small as 0.044 fm. Some ensembles have a strange-to-light quark mass ratio of 5:1 and others use the physical light quark mass. The fully-relativistic, heavy-HISQ approach is used for the heavy quark, with simulation masses ranging from the charm to near the bottom. This heavy-HISQ approach provides nearly full coverage of the kinematic range.

The 41st International Symposium on Lattice Field Theory (LATTICE2024) 28 July - 3 August 2024 Liverpool, UK

^{*}Speaker

1. Project Motivations and Specifications

The primary aim of this ongoing project is to calculate the vector form factor $f_+(q^2)$ for the $B \to \pi$ meson decay. This form factor is related to its differential decay rate and the Cabibbo-Kobayashi-Maskawa (CKM) matrix element $|V_{ub}|$ via the following equation [1]:

$$\frac{d\Gamma}{dq^2} = \frac{G_F^2}{24\pi^3} p_\pi^3 \times |V_{ub}|^2 \times |f_+(q^2)|^2,\tag{1}$$

where G_F is the Fermi constant, and p_{π} is the magnitude of the pion's three-momentum in the B meson's rest frame. This CKM matrix element V_{ub} is similarly present in the $B_s \to K$ meson decay where the heavy meson contains a strange spectator quark.

In this project we use the Highly Improved Staggered Quark (HISQ) formalism [2] on the MILC $N_f = 2 + 1 + 1$ gluon field ensembles [3, 4]. We follow similar methods found in [5, 6] to perform this new line of form factor calculations. Our use of the heavy-HISQ approach dictates that meson decays are simulated on the lattice using a generic heavy meson H. This generic heavy meson contains a generic heavy quark h, whose mass is varied. In all gluon field ensembles used in this work, the smallest simulated heavy quark's mass is tuned such that it is equal to the physical charm quark mass. For these reasons, our data sets can be used to calculate form factors for the following four meson decays $B \to \pi$, $B_s \to K$, $D \to \pi$, and $D_s \to K$. In the case of $D \to \pi$ and $D_s \to K$, the associated CKM matrix element is V_{cd} . Table 1 gives a partial description of the current gluon field ensembles used in this project.

The Particle Data Group's (PDG) current listed values for these matrix elements are [7]: $|V_{cd}| = 0.221 \pm 0.004$, $|V_{ub}| = (3.82 \pm 0.20) \times 10^{-3}$. However this given value for $|V_{ub}|$ is a weighted average from both inclusive *and* exclusive *B* decays. The PDG lists an exclusive value for $|V_{ub}|$ derived only from lattice QCD and experimental decay rates. Ultimately it is this exclusively determined value of $|V_{ub}|$ we aim to refine through this work.

¹We are actively producing data for four more ensembles to use in this work. These ensembles have coarser lattice spacings with $a \approx 0.12$ fm, 0.15 fm, two of which include physical light quark masses.

Set	$\approx a(\text{fm})$	am_l	$N_x^3 \times N_t$	am_h	$p_{\pi,K}^{\max}(\text{MeV})$	T
f-5	0.09	0.0074	$32^{3} \times 96$	0.450, 0.55, 0.675, 0.8	311	15, 18, 21, 24
f-phys	0.09	0.00120	$64^{3} \times 96$	0.433, 0.555, 0.678, 0.8	330	15, 18, 21, 24
sf-5	0.06	0.0048	$48^3 \times 144$	0.274, 0.5, 0.65, 0.8	622	22, 25, 28, 31
sf-phys	0.06	0.0008	$96^3 \times 192$	0.2585, 0.5, 0.65, 0.8	648	22, 25, 28, 31
uf-5	0.04	0.00316	$64^3 \times 192$	0.194, 0.4, 0.6, 0.8	583	29, 34, 39, 44

Table 1: Gluon field ensembles used in this work. Data listed is, in order: gluon field ensemble set name, approximate lattice spacing, the mass of the light quark in lattice units am_l , lattice spacial and temporal extent N_x and N_t , the heavy quark masses simulated on each ensemble in lattice units am_h , the maximum 3-momentum of the daughter meson momentum $p_{\pi,K}^{\text{max}}$ simulated on each ensemble in MeV, and the mother-daughter separation widths T simulated for each ensemble.

2. Fit Procedure and Refinement

We perform global (one fit per ensemble) correlator fits to two and three point correlators generated on the MILC ensembles. The resulting fit parameters are then used to calculate form factor results at simulated values of q^2 . We then use the modified z-expansion [8] to extrapolate our form factor results to the continuum limit, physical light and heavy quark masses, and over the entire q^2 range. This fitting procedure makes extensive use of the *gvar*, *lsqfit*, and *corrfitter* python libraries, which are documented in [9–11].

2.1 Correlator and Form Factor Equations

We fit two and three point correlators C_2 and C_3 to equations 2 and 3, using $H \to \pi$ as an example. $H_s \to K$ correlators are fit similarly.

$$C_2^{\pi}(t) = \sum_{i=0}^{N_{\text{exp}}-1} \left[|A_i^{\pi,n}|^2 (e^{-E_i^{\pi,n}t} + e^{-E_i^{\pi,n}(N_t - t)}) - (-1)^t |A_i^{\pi,o}|^2 (e^{-E_i^{\pi,o}t} + e^{-E_i^{\pi,o}(N_t - t)}) \right]$$
(2)

$$C_{3}^{\pi,H}(t,T) = \sum_{i,j=0}^{N_{\text{exp}}-1} \left[A_{i}^{\pi,n} J_{ij}^{nn} A_{j}^{H,n} e^{-E_{i}^{\pi,n} t} e^{-E_{j}^{H,n} (T-t)} - (-1)^{(T-t)} A_{i}^{\pi,n} J_{ij}^{no} A_{j}^{H,o} e^{-E_{i}^{\pi,n} t} e^{-E_{j}^{H,o} (T-t)} - (-1)^{t} A_{i}^{\pi,o} J_{ij}^{on} A_{j}^{H,n} e^{-E_{i}^{\pi,o} t} e^{-E_{j}^{H,n} (T-t)} + (-1)^{T} A_{i}^{\pi,o} J_{ij}^{oo} A_{j}^{H,o} e^{-E_{i}^{\pi,o} t} e^{-E_{j}^{H,o} (T-t)} \right]$$
(3)

Here $N_{\rm exp}$ is the number of states in the fit, N_t is the temporal lattice length, and A, E denote various meson amplitudes and energies. The superscripts o and n denote an oscillating or a non-oscillating state respectively. Finally of the various three point scalar, vector, and tensor current insertion amplitudes $J \in \{S, V, T\}$, J_{00}^{nn} is the ground state three point amplitude we use to calculate the corresponding lattice matrix element,

$$\langle \pi | J_{\text{latt}} | H \rangle = 2 Z_{\text{disc}} \sqrt{M_H E_\pi} \times J_{00}^{nn}.$$
 (4)

With the lattice matrix element we then calculate the form factors $f_0(q^2)$, $f_+(q^2)$, $f_T(q^2, \mu)$:

Scalar:
$$\langle \pi | S_{\text{latt}} | H \rangle = f_0(q^2) \times \frac{M_H^2 - M_\pi^2}{m_h - m_I},$$
 (5)

Vector:
$$Z_V \langle \pi | V_{\text{latt}}^{\mu} | \hat{H} \rangle = f_+(q^2) \left(p_H^{\mu} + p_{\pi}^{\mu} - \frac{M_H^2 - M_{\pi}^2}{q^2} q^{\mu} \right) + f_0(q^2) \frac{M_H^2 - M_{\pi}^2}{q^2} q^{\mu},$$
 (6)

Tensor:
$$Z_T(\mu)\langle \hat{\pi} | T_{\text{latt}}^{k0} | \hat{H} \rangle = f_T(q^2, \mu) \times \frac{2iM_H p_{\pi}^k}{M_H^2 + M_{\pi}^2}.$$
 (7)

In equation 6 the superscript $\mu \in \{0, 1, 2, 3\}$ denotes a direction on the euclidean lattice (t, x, y, z). We choose the spacial lattice direction $\mu = k = 1$ for the tensor matrix element. Our use of local current operators requires local non-Goldstone pseudoscalar mesons in some cases, denoted by the (^) notation. The renormalization terms Z_{disc} , Z_V , and $Z_T(\mu)$ are calculated in [12–15], where in this context μ is a heavy quark mass dependent renormalization scale.

2.2 Addressing Fitting Obstacles

The large amount of correlator data for this project presents a challenge: global correlator fits often exceed wall clock limits. For $H \to \pi$, per ensemble, we fit over several variable combinations. These include four heavy quark masses am_h , four spin-taste copies of H from using local current operators, and five "twists" θ which fix the daughter meson three momentum² by $\sqrt{3}\pi\times\theta=ap_\pi\times N_x$. Additionally there are four different mother-daughter meson separation widths T, and four three point currents: scalar, temporal vector, spacial vector³, and tensor. There is a similarly sized correlator data set for $H_s \to K$ with these same variable combinations.

It is impractical to perform a simultaneous fit to all the correlators for an ensemble. We therefore perform a chained fit [10] with links determined by examining the correlations among fit parameters. Figure 1 gives a representative sample of what a fit parameter correlation matrix looks like for a (non-global) parameter subset. From figures such as this we determine which groups of fit parameters have the largest and smallest correlations and split the global data set into smaller, more manageable subsets. If two subsets have relatively small statistical correlations with another, we treat them as separate links in the chained fit to all the data. This preserves correlations between the various subsets of data.

From figure 1, the dominant behavior we observe is that the fit parameters for the four currents split into two subsets. The scalar current parameters tend to correlate more with the temporal vector current parameters, while the spacial vector current parameters tend to correlate more with the tensor current parameters. This categorization has correlations that are consistently higher than any alternate grouping of fit parameters, including by different heavy quark masses and twists.

Another method we can use to reduce time needed is to adjust the number of exponentials in our fit $N_{\rm exp}$, and to adjust the t/a domain considered for a given set of correlators. There are statistical trade-offs in changing these variables; figure 2 tracks the change of a sample fit posterior with different values of $N_{\rm exp}$ and $t_{\rm min}/a$. In testing we find that a value of $N_{\rm exp}=4$ is more than adequate to capture the higher order behavior in our correlator data in this case.

2.3 Priors and Bayesian Fitting

Following the methodology first outlined in [17], we provide *a priori*, or prior estimates for posterior fit parameter outputs, which augment the standard χ^2 fitting procedure by equation 8.

Gaussian priors are specified by a mean and standard deviation (or equivalently, the *central value* and *uncertainty*) of a given energy E_i or amplitude A_i , J_i [17]. Following from equations 5 and 6 in [17], we augment the normal χ^2 fitting procedure where $\chi^2 \to \chi^2_{\text{aug}} = \chi^2 + \chi^2_{\text{prior}}$. We can denote the prior central value and uncertainty of a given fit parameter P_i as $\tilde{P}_i + \tilde{\sigma}_{P_i}$. With this we define χ^2_{prior} as

$$\chi_{\text{prior}}^{2} = \sum_{i} \frac{(E_{i} - \tilde{E}_{i})^{2}}{(\tilde{\sigma}_{E_{i}})^{2}} + \sum_{i} \frac{(A_{i} - \tilde{A}_{i})^{2}}{(\tilde{\sigma}_{A_{i}})^{2}} + \sum_{i} \frac{(J_{i} - \tilde{J}_{i})^{2}}{(\tilde{\sigma}_{J_{i}})^{2}}.$$
 (8)

The practical methods we use to determine the priors for these fit parameters fall into two general categories: manual and automated. Effective mass $aM_{\text{eff}}(t)$ and amplitude $A_{\text{eff}}(t)$, $J_{\text{eff}}(t,T)$ plots

²The magnitude of the meson's momentum is equal in all three spacial dimensions, $|p^1| = |p^2| = |p^3|$.

³We simulate the vector current component in the temporal direction $\mu = 0$ and the spacial directions $k = \mu$. The form factor results derived from either choice have complementary uncertainties across the full q^2 range [16].

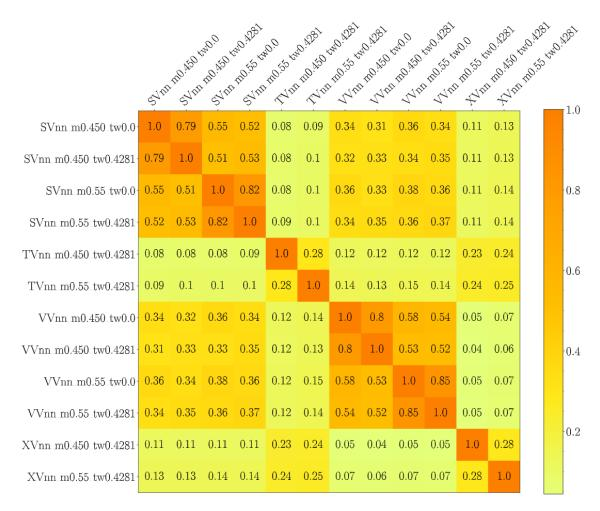


Figure 1: Representative sample three point amplitude correlation matrix for $H \to \pi$ on the f-5 ensemble. Each row and column denotes a distinct fit parameter. The amplitude tags SVnn, TVnn, VVnn, and XVnn denote a scalar, tensor, temporal vector, or spacial vector current respectively. Parameters shown cover heavy quark masses of $am_h = 0.450, 0.55$, and twists $\theta = 0.0, 0.4281$.

(such as figure 3) can be constructed via equations 9, 10, and 11 from two-point correlators $C_2(t)$ and three-point correlators $C_3(t,T)$. So long as the correlator data from which these effective mass and amplitude plots are constructed are not too noisy, ground state behavior can be visually (which is to say, manually) differentiated from higher order and oscillating states.

$$aM_{\text{eff}}(t) = \frac{1}{2}\cosh^{-1}\left(\frac{C_2(t-2) + C_2(t+2)}{2C_2(t)}\right)$$
(9)

$$A_{\text{eff}}(t) = \sqrt{\frac{C_2(t)}{e^{-M_{\text{eff}}t} + e^{-M_{\text{eff}}(N_t - t)}}}$$
(10)

$$J_{\text{eff}}(t,T) = C_3(t,T) \frac{\exp[M_{\text{eff}}^{\pi,K}t + M_{\text{eff}}^{H_{(s)}}(T-t)]}{A_{\text{eff}}^{\pi,K} \times A_{\text{eff}}^{H_{(s)}}}$$
(11)

Meanwhile, some effective mass and amplitude plots are best determined algorithmically. In such cases where a ground state plateau is sufficiently distinct from non-ground state signal, a

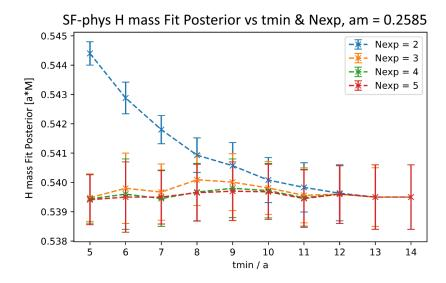


Figure 2: Sample t_{\min} and N_{\exp} plot on the sf-phys ensemble. The mother meson's rest mass, which contains a heavy valence quark h of mass $am_h = 0.2585$, is the fit posterior whose central value and uncertainty is tracked with changing values for t_{\min} and N_{\exp} .

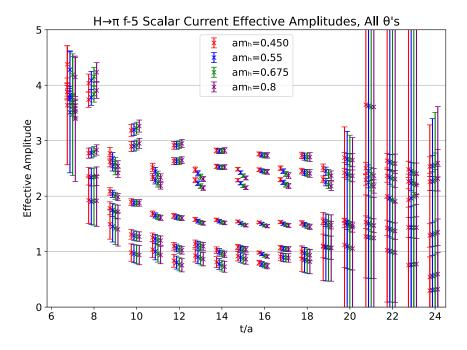


Figure 3: f-5 ensemble $H \to \pi$ scalar current three-point effective amplitude plot for all mass am_h and twist θ options. Different heavy quark mass options for a given t/a are offset along x-axis for visual aid. The five different twists are represented by the five, typically vertically separated, clusters of $J_{\text{eff}}(t,T)$ for a single t/a.

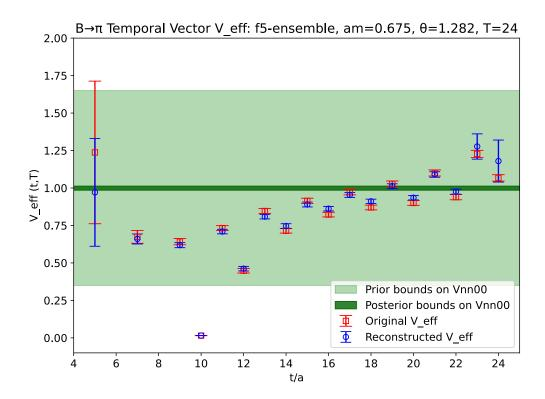


Figure 4: f-5 ensemble $H \to \pi$ prior vs. posterior sample comparison plot. Data shown is for a three point temporal vector current with a heavy quark mass of $am_h = 0.675$, a daughter meson twist of $\theta = 1.1282$, and a mother-daughter separation width of T = 24. A reconstructed effective amplitude (blue) as a function of t/a is built from reconstructed correlators, which are built from fit two point and three point energies and amplitude posteriors. The original effective amplitude (red) is constructed from original unprocessed correlators. The light and dark green bands show the prior and posterior bounds on the ground state amplitude V_{nn}^{00} fit parameter associated with the effective amplitude.

function can take the rolling average of adjacent and consecutive $aM_{\rm eff}(t)$, $A_{\rm eff}(t)$, or $J_{\rm eff}(t,T)$ values. The central value of these ground state mass or amplitude priors can then be automatically determined from a distinct t/a where the change in this rolling average is minimized.

Irrespective of methodology, we do not use priors as strict constraints on ground state fit parameters. As a guiding principle, we set a prior's uncertainty conservatively, such that its magnitude is no less than ten times its corresponding posterior's uncertainty. Figure 4 gives a typical case of the difference in uncertainty between a prior and its posterior. We take exception to this principle when we have additional physics information to which we expect the standard model-derived correlator data to adhere. In such cases, physics based algorithms are used to assign values to these priors. A dispersion relation for example is augmented with known discretization effects and used to set certain pion and kaon priors.

Finally, in the cases where we cannot easily use the previous methods to determine priors (oscillating excited three point amplitudes for example), we utilize Gaussian Bayes Factor (GBF) optimization. More information on the Bayes factor can be found in [18, 19] but in short: a group of prior standard deviations are tuned to maximize a fit's GBF ensuring that the prior neither

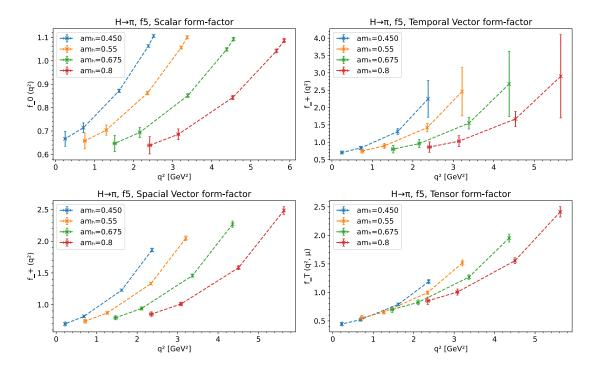


Figure 5: Preliminary $H \to \pi$ form factor results for all current insertions on the f-5 ensemble. Results are shown for all heavy quark masses am_h and currents. Note that $am_h = 0.450$ corresponds to the tuned charm quark mass.

over-constrains nor under-constrains the fit [20]. A prior is GBF optimized by performing a test fit, and recording the fit's GBF, or more commonly log(GBF). Then, the prior's standard deviation is slightly adjusted. The fit is performed once more and the subsequent change (if any) of its GBF is recorded. This process is repeated until a clear maximum GBF is resolvable.

3. Preliminary Results and Project Outlook

Figure 4 compares a sample three point effective amplitude against its *reconstructed* effective amplitude. This reconstructed effective amplitude is built using the same procedure as equation 11, but it uses a different three point correlator: one built from fit posteriors via equation 3. This figure demonstrates how successfully we can capture and model higher order, oscillating, and ground state behavior with our fitting procedure. Figure 5 shows preliminary $H \to \pi$ form factor plots for all four currents on the f-5 ensemble.

The current focus of this project is to finalize our choice of global ensemble fitting methodology. Upon the completion of this task, we will convert fit posterior ground state amplitudes to form factor results, and then perform a modified z-expansion to extrapolate to physical quark masses, over the full kinematic range, and to the continuum limit (examples of which can be found in [6, 16, 21, 22]). Based on the impressive precision of the $B \to K$ and $D \to K$ form factors obtained using the heavy HISQ apprach in [6], we anticipate similar improvement here. With these finalized $H_{(s)} \to \pi(K)$ form factor results we will then estimate values for $|V_{ub}|$ and $|V_{cd}|$, and explore other phenomenological implications of our improved form factors.

References

- [1] **HPQCD** Collaboration, E. Gulez, A. Gray, M. Wingate, C. T. H. Davies, G. P. Lepage, and J. Shigemitsu, *B meson semileptonic form factors from unquenched lattice QCD*, *Phys. Rev. D* **73** (2006) 074502, [hep-lat/0601021].
- [2] E. Follana, Q. Mason, C. Davies, K. Hornbostel, G. P. Lepage, J. Shigemitsu, H. Trottier, and K. Wong, *Highly improved staggered quarks on the lattice with applications to charm physics*, *Phys. Rev. D* **75** (2007) 054502, [hep-lat/0610092].
- [3] A. Bazavov, C. Bernard, C. DeTar, W. Freeman, S. Gottlieb, U. M. Heller, J. E. Hetrick, J. Laiho, L. Levkova, M. Oktay, J. Osborn, R. L. Sugar, D. Toussaint, and R. S. Van de Water, *Scaling studies of QCD with the dynamical highly improved staggered quark action*, *Phys. Rev. D* **82** (2010) 074501, [1004.0342].
- [4] A. Bazavov, C. Bernard, J. Komijani, C. DeTar, L. Levkova, W. Freeman, S. Gottlieb, R. Zhou, U. M. Heller, J. E. Hetrick, J. Laiho, J. Osborn, R. L. Sugar, D. Toussaint, and R. S. Van de Water, *Lattice QCD ensembles with four flavors of highly improved staggered quarks*, *Phys. Rev. D* 87 (2013) 054505, [1212.4768].
- [5] W. G. Parrott, C. Bouchard, C. T. H. Davies, and D. Hatton, *Toward accurate form factors for B-to-light meson decay from lattice QCD*, *Phys. Rev. D* **103** (2021) 094506, [2010.07980].
- [6] W. G. Parrott, C. Bouchard, and C. T. H. Davies, $B \to K$ and $D \to K$ form factors from fully relativistic lattice QCD, Phys. Rev. D 107 (2023) 014510, [2207.12468].
- [7] **Particle Data Group** Collaboration, S. Navas et al., *Review of particle physics*, *Phys. Rev. D* **110** (2024) 030001.
- [8] C. Bourrely, L. Lellouch, and I. Caprini, Model-independent description of $B \to \pi l \nu$ decays and a determination of $|V_{ub}|$, Phys. Rev. D 79 (2009) 013008, [0807.2722].
- [9] P. Lepage, C. Gohlke, and D. Hackett, *gplepage/gvar: gvar version 13.1.1*, 2024.
- [10] P. Lepage and C. Gohlke, gplepage/lsqfit: lsqfit version 13.2.3, 2024.
- [11] P. Lepage, gplepage/corrfitter: corrfitter version 8.2, 2021.
- [12] C. Monahan, J. Shigemitsu, and R. Horgan, *Matching lattice and continuum axial-vector and vector currents with nonrelativistic QCD and highly improved staggered quarks*, *Phys. Rev.* D 87 (2013) 034017, [1211.6966].
- [13] H. Na, C. T. H. Davies, E. Follana, G. P. Lepage, and J. Shigemitsu, D → K, ℓv semileptonic decay scalar form factor and V_{cs} from lattice QCD, Phys. Rev. D 82 (2010) 114506, [1008.4562].
- [14] J. Koponen, C. T. H. Davies, G. C. Donald, E. Follana, G. P. Lepage, H. Na, and J. Shigemitsu, *The shape of the D* \rightarrow *K semileptonic form factor from full lattice QCD and V_{cs}*, 1305.1462.

- [15] **HPQCD** Collaboration, D. Hatton, C. T. H. Davies, G. P. Lepage, and A. T. Lytle, *Renormalization of the tensor current in lattice QCD and the J/\psi tensor decay constant, <i>Phys. Rev. D* **102** (2020) 094509, [2008.02024].
- [16] L. J. Cooper, C. T. Davies, J. Harrison, J. Komijani, and M. Wingate, $B_c \rightarrow B_{s(d)}$ form factors from lattice QCD, Phys. Rev. D 102 (2020) 014513, [2003.00914].
- [17] G. Lepage, B. Clark, C. Davies, K. Hornbostel, P. Mackenzie, C. Morningstar, and H. Trottier, *Constrained curve fitting*, *Nucl. Phys. B Proc. Suppl.* **106-107** (2002) 12, [hep-lat/0110175].
- [18] D. Sivia and J. Skilling, *Data Analysis: A Bayesian Tutorial*. Oxford science publications. OUP Oxford, 2006.
- [19] B. Carlin and T. Louis, *Bayes and Empirical Bayes Methods for Data Analysis, Second Edition*. Chapman & Hall/CRC Texts in Statistical Science. Taylor & Francis, 2010.
- [20] R. E. Kass and A. E. Raftery, *Bayes factors*, *Journal of the American Statistical Association* **90** (1995) 773.
- [21] **HPQCD** Collaboration, E. McLean, C. T. H. Davies, J. Koponen, and A. T. Lytle, $B_s \rightarrow D_s \ell \nu$ form factors for the full q^2 range from lattice QCD with nonperturbatively normalized currents, Phys. Rev. D **101** (2020) 074513, [1906.00701].
- [22] J. Harrison, C. T. Davies, and A. Lytle, $B_c \to J/\psi$ form factors for the full q^2 range from lattice QCD, Phys. Rev. D 102 (2020) 094518, [2007.06957].