



# $B_s \rightarrow K \ell v$ form factors from lattice QCD with domain-wall heavy quarks

# Protick Mohanta<sup>a,\*</sup>Takashi Kaneko<sup>a,b,c</sup> and Shoji Hashimoto<sup>a,b</sup> (JLQCD Collaboration)

<sup>a</sup>High Energy Accelerator Research Organization (KEK), Tsukuba 305-0801, Japan

<sup>b</sup>SOKENDAI (The Graduate University for Advanced Studies), Tsukuba 305-0801, Japan

<sup>c</sup> Kobayashi-Maskawa Institute for the Origin of Particles and the Universe,

Nagoya University, Aichi 464-8602, Japan

*E-mail:* protick@post.kek.jp

We report on our on-going study of the  $B_s \rightarrow K\ell\nu$  decay in  $N_f = 2 + 1$  lattice QCD. We employ fully relativistic setup in which the Möbius domain-wall action is used for all quark flavors. The lattice cutoff is  $a^{-1} \sim 2.5$  GeV, where we take bottom quark masses up to  $m_Q < 0.7a^{-1}$  in order to control discretization errors. We present preliminary results for the relevant form factors extracted from correlator ratios by inspecting their ground state saturation.

ArXiv ePrint: 2401.01570

The 40th International Symposium on Lattice Field Theory (Lattice 2023) July 31st - August 4th, 2023 Fermi National Accelerator Laboratory

#### \*Speaker

© Copyright owned by the author(s) under the terms of the Creative Commons Attribution-NonCommercial-NoDerivatives 4.0 International License (CC BY-NC-ND 4.0).

#### 1. Introduction and Motivation

The exclusive  $B \to \pi \ell \nu$  decay has been conventionally used to determine the Cabibbo-Kobayashi-Maskawa matrix element  $|V_{ub}|$ . However, about  $2\sigma$  tension with the inclusive analysis [1] suggests that theoretical and/or experimental uncertainties have not yet been fully understood. In our previous study [2], largest theoretical uncertainties came from the statistics and chiral extrapolation. The  $B_s = K\ell\nu$  decay provides an alternative determination of  $|V_{ub}|$  with advantages that i) the statistical fluctuation of relevant correlation functions is suppressed as discussed in Refs. [3, 4] and ii) the chiral extrapolation may be better controlled without the valence pions. The relevant form factors have been, therefore, calculated by several groups [5–9] using bottom quark actions based on effective theories. However, recent LHCb measurement of  $B_s^0 \to K^- \mu^+ \nu_{\mu}$  and their analysis together with  $B_s^0 \to D_s^- \mu^+ \nu_{\mu}$  obtained inconsistent results for  $|V_{ub}|/|V_{cb}|$  depending on the form factors from previous lattice QCD and light-cone sum rule [10]. Since a tension among the from factors from previous lattice QCD studies has also been suggested in Ref. [7], independent calculations are highly welcome. In this article, we report on our on-going study employing fully relativistic setup.

#### 2. Gauge Ensemble and Simulation Parameters

We simulate  $N_f = 2 + 1$  QCD using the Möbius domain-wall quark action [11]. Details about our ensembles can be found in Ref. [2]. This article reports preliminary results obtained on a  $32^3 \times 64 \times 12$  lattice at the lattice cutoff of  $a^{-1} = 2.453(44)$  GeV fixed from the Yang-Mills gradient flow. The degenerate up and down quark mass  $m_{ud}$  corresponds to an unphysically large pion mass  $M_{\pi} = 499(1)$  MeV, whereas the strange quark mass  $m_s$  is close to the physical value leading to the kaon mass  $M_K = 618(1)$  MeV. The statistics are 5,000 Hybrid Monte Carlo trajectories. The  $B_s \rightarrow K$  form factors are calculated in fully relativistic setup with bottom quark masses  $m_Q = m_c$ ,  $1.25m_c$ ,  $1.25^2m_c < 0.7a^{-1}$ , where  $m_c$  represents the physical charm quark mass fixed from the spin-averaged charmonium mass  $(M_{\eta_c} + 3M_{J/\Psi})/4$ , so that discretization errors remain under control.

#### 3. Correlation Functions and Form Factors

In order to extract the form factors, we make use of the following three and two-point functions

$$C_{3,\mu}^{K \to B_s}(t,T,\vec{q}) = \frac{1}{N_{t_0}} \sum_{\vec{x},\vec{y},\vec{z},t_0} \langle O_{B_s}(\vec{x},T+t_0) V_{bl}^{\mu}(\vec{y},t+t_0) O_K(\vec{z},t_0)^{\dagger} \rangle \exp\left[-i\vec{q}(\vec{y}-\vec{z})\right],$$
(1)

$$C_{3,\mu}^{B_s \to K}(t,T) = \frac{1}{N_{t_0}} \sum_{\vec{x}, \vec{y}, \vec{z}, t_0} \langle O_K(\vec{x}, T+t_0) V_{lb}^{\mu}(\vec{y}, t+t_0) O_{B_s}(\vec{z}, t_0)^{\dagger} \rangle,$$
(2)

$$C_{3,\mu}^{K \to K}(t,T) = \frac{1}{N_{t_0}} \sum_{\vec{x}, \vec{y}, \vec{z}, t_0} \langle O_K(\vec{x}, T + t_0) V_{ll}^{\mu}(\vec{y}, t + t_0) O_K(\vec{z}, t_0)^{\dagger} \rangle,$$
(3)

$$C_{3,\mu}^{B_s \to B_s}(t,T) = \frac{1}{N_{t_0}} \sum_{\vec{x}, \vec{y}, \vec{z}, t_0} \langle O_{B_s}(\vec{x}, T + t_0) V_{bb}^{\mu}(\vec{y}, t + t_0) O_{B_s}(\vec{z}, t_0)^{\dagger} \rangle, \tag{4}$$

$$C_{2}^{K}(t,\vec{p}_{K}) = \frac{1}{N_{t_{0}}} \sum_{\vec{x},\vec{z},t_{0}} \langle O_{K}(\vec{x},t+t_{0})O_{K}(\vec{z},t_{0})^{\dagger} \rangle \exp\left[-i\vec{p}_{K}(\vec{x}-\vec{z})\right],$$
(5)

$$C_2^{B_s}(t) = \frac{1}{N_{t_0}} \sum_{\vec{x}, \vec{z}, t_0} \langle O_{B_s}(\vec{x}, t+t_0) O_{B_s}(\vec{z}, t_0)^{\dagger} \rangle,$$
(6)

where  $V_{bl}^{\mu}(x) = \bar{b}(x)\gamma^{\mu}l(x)$ ,  $V_{lb}^{\mu}(x) = \bar{l}(x)\gamma^{\mu}b(x)$ ,  $V_{ll}^{\mu}(x) = \bar{l}(x)\gamma^{\mu}l(x)$  and  $V_{bb}^{\mu}(x) = \bar{b}(x)\gamma^{\mu}b(x)$ . We apply Gaussian smearing to the interpolating fields  $O_{B_s}$  and  $O_K$  to enhance their overlap with the ground state. The three-point functions are measured with five different values of the source-sink separation T = 12, 16, 20, 24 and 28 in order to study their ground state saturation. The statistical accuracy of both three- and two-point functions is improved by averaging over the source point  $(\vec{z}, t_0)$ . A momentum-projected volume source with  $Z_2$  noise is used for the average over the spatial source point  $\vec{z}$ . We repeat the measurement for four values of the source timeslice  $t_0 = 0$ , 16, 32 and 48 for the average over  $t_0$ . These three- and two-point functions can be expressed as, for instance,

$$C_{3,4}^{K \to B_s}(t,T,\vec{q}) = \sum_{n,m} A_n^{B_s} \left( A_m^K \right)^* D_{4,nm}^{K \to B_s} \exp\left[ -E_n^{B_s}(T-t) \right] \exp\left[ -E_m^K t \right],$$
(7)

$$C_{2}^{K}(t,\vec{p}_{K}) = \sum_{n} A_{n}^{K} \left(A_{n}^{K}\right)^{*} \left(\exp\left[-E_{K}^{n}t\right] + \exp\left[-M_{K}^{n}(T_{l}-t)\right]\right),$$
(8)

where  $A_n^{B_s} = \frac{\langle 0|O_{B_s}|B_s^n \rangle}{\sqrt{2E_n^{B_s}}}$  and  $A_n^K = \frac{\langle 0|O_K|K^n \rangle}{\sqrt{2E_n^K}}$  are the overlaps of the interpolating fields with the physical states, and  $D_{4,nm}^{K \to B_s} = \frac{\langle B_s^n | V_{bl}^4 | K^m \rangle}{2\sqrt{E_n^{B_s} E_m^K}}$  involves the matrix element of interest.

The  $B_s$  meson is at rest throughout our measurement. Then parallel and perpendicular form factors in the parametrization

$$\langle K(p_K) | V^{\mu} | \langle B(p_{B_s}) \rangle = \sqrt{2M_{B_s}} \left\{ v^{\mu} f_{\parallel}(E_K) + p^{\mu}_{K,\perp} f_{\perp}(E_K) \right\}$$
(9)

are given by the following simple expressions

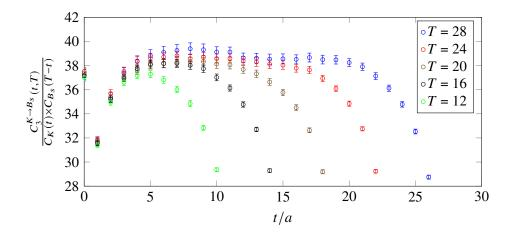
$$f_{\parallel}(E_K) = \frac{\langle K|V^0|B_s\rangle}{\sqrt{2M_{B_s}}}, \quad f_{\perp}(E_K) = \frac{1}{p_K^i} \frac{\langle K|V^i|B_s\rangle}{\sqrt{2M_{B_s}}}.$$
 (10)

In order to study the  $E_K$  dependence, namely momentum transfer dependence, of the form factors, we vary the kaon momentum as  $|\vec{p}_K|^2 = 0, 1, 2, 3$  (in units of  $(2\pi/L)^2$ ), and calculate  $C_{3,\mu}^{K \to B_s}$  and  $C_2^K(t, \vec{p}_K)$  as indicated in Eqs. (1) and (5). For the latter, we used the local kaon sink, which is useful for canceling overlap factors in a correlator ratio for non-zero recoils (see Eq. (15) below). Other correlators (2)–(4) and (6) are used only for zero recoil.

#### 4. Form Factors Extraction at Zero Recoil

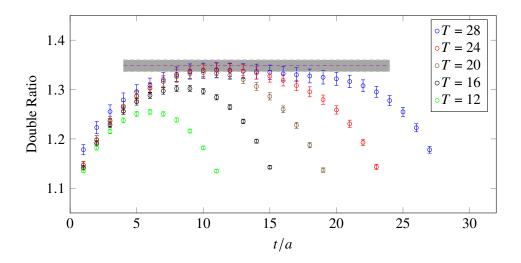
We test two correlator ratios to extract the form factor at zero recoil. Figure 1 shows the following ratio of three- to two-point functions

$$R_{3p2p} = \frac{C_{3,4}^{K \to B_s}(t,T)}{C_2^K(t) C_2^{B_s}(T-t)} \to \frac{D_{4,00}^{KtoB_s}}{A_0^K A_0^{B_s^*}}$$
(11)



**Figure 1:** Correlator ratio  $R_{3p2p}$  as a function of the temporal location of the vector current *t*. We plot data with  $m_Q = m_c$ .

as a function of the temporal location of the vector current. We observe reasonable ground state saturation particularly around the temporal mid-point  $t \sim T/2$ . To estimate the ground state contribution in the rightmost side of Eq. (11), we carry out a simultaneous fit of the three- and two-point function to the expressions (7)–(8) including the ground (n, m = 0) and first excited (n, m = 1) states. This ratio, however, needs the renormalization constant of the heavy-light current  $Z_{V_{bl}}$ , which we estimate as  $Z_{V_{bl}} = \sqrt{Z_{V_{ll}} Z_{V_{bb}}}$ . For the determination of  $Z_{V_{bb}}$  we use the vector current conservation  $Z_{V_{bb}} C_{3,4}^{B_s \to B_s}(t, T)/C_2^{B_s}(T) = 1$  and  $Z_{V_{ll}}$  is determined in our study [12].



**Figure 2:** Double ratio at  $m_Q = m_c$ . Symbols are simulation results for five different values of the sourcesink separation *T*, whereas the gray band shows coefficient  $C_{00}$  in Eq. (13) representing the ground state contribution.

We also test the double ratio of three-point functions

Double Ratio = 
$$\frac{C_{3,4}^{K \to B_s}(t,T) C_{3,4}^{B_s \to K}(t,T)}{C_{3,4}^{K \to K}(t,T) C_{3,4}^{B_s \to B_s}(t,T)} \to \frac{D_{4,00}^{K \to B_s} D_{4,00}^{B_s \to K}}{D_{4,00}^{K \to K} D_{4,00}^{B_s \to B_s}}$$
, (12)

where the renormalization and overlap factors get canceled [13]. We carry out a simultaneous fit of this ratio to the form

$$\frac{C_{3,4}^{K \to B_{s}}(t,T) C_{3,4}^{B_{s} \to K}(t,T)}{C_{3,4}^{K \to K}(t,T) C_{3,4}^{B_{s} \to B_{s}}(t,T)} = C_{00} \Big( 1 + A' \Big[ \exp\left[-\Delta E_{K}t\right] + \exp\left[-\Delta E_{K}(T-t)\right] \Big] \\
+ B' \Big[ \exp\left[-\Delta E_{B_{s}}t\right] + \exp\left[-\Delta E_{B_{s}}(T-t)\right] \Big] \Big)$$
(13)

and two-point functions to Eq. (8) to estimate the coefficients  $C_{00}$ , A'B' and energy differences  $\Delta E_{B_s}$  and  $\Delta E_K$ . Simulation data of the ratio and its ground state contribution  $C_{00}$  are plotted in Fig. 2, where we again observe reasonable ground state saturation around the mid-point  $t \sim T/2$ .

m <sub>Q</sub>	$m_c$	$1.25m_{c}$	$1.25^2 m_c$
$R_{3p2p}A_0^K A_0^{B_s} \sqrt{Z_{V_{bl}}}$	1.154(12)	1.177(12)	1.209(13)
$\sqrt{\text{Double Ratio}}$	1.1546(10)	1.1802(16)	1.2061(25)

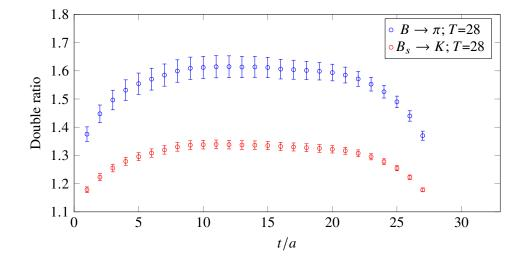
**Table 1:** Comparison of  $R_{3p2p}$  and Double Ratio

The ground state contributions of  $R_{3p2p}$  and the double ratio are related as

$$R_{3p2p}A_0^K A_0^{B_s} \sqrt{Z_{V_{bl}}} = \sqrt{\text{Double Ratio}}.$$
 (14)

Good numerical consistency shown in Table 1 suggests that the ground state contribution is reliably extracted for both of the two ratios. The same table also shows that the result with  $R_{3p2p}$  has much larger uncertainty, which mainly comes from the measurement of  $Z_{V_{ll}}$ . Hence we have used double ratio in our analysis.

Our accuracy of the form factor at zero recoil is typically 0.5 %. In accordance with the discussions in Refs. [3, 4], this is significantly better than that for  $B \rightarrow \pi \ell \nu$  as shown in Fig. 3.



**Figure 3:** Double ratios of  $B \to \pi$  and  $B_s \to K$  at  $m_Q = m_c$ . We plot data for the source sink separation T = 28.

## 5. Form Factor Extraction for Non-zero Recoil

In order to extract  $f_{\parallel}(E_K)$  and for  $f_{\perp}(E_K)$  at non-zero recoils, we consider the following ratios respectively

$$R_4(\vec{p}_K) = \frac{C_{3,4}^{K \to B_s}(t, T, \vec{p}_{B_s} = \vec{0}, \vec{p}_K)}{C_{3,4}^{K \to B_s}(t, T, \vec{p}_{B_s} = \vec{0}, \vec{p}_K = \vec{0})} \times \frac{C_2^K(t, \vec{p}_K = \vec{0})}{C_2^K(t, \vec{p}_K)},$$
(15)

$$R_{i}(\vec{p}_{K}) = \frac{C_{3,i}^{K \to B_{s}}(t,T,\vec{p}_{B_{s}}=\vec{0},\vec{p}_{K})}{C_{3,4}^{K \to B_{s}}(t,T,\vec{p}_{B_{s}}=\vec{0},\vec{p}_{K})},$$
(16)

where three- and two-point functions are averaged over appropriate momentum configurations to improve their statistical accuracy. We then carry out a combined fit of these ratios to the following forms

$$R_{4}(\vec{p}_{K}) = C_{44} \Big( 1 + A \exp\left[ -\Delta E_{B_{s}}(\vec{p}_{B_{s}} = \vec{0})(T - t) \right] + B \exp\left[ -\Delta E_{K}(\vec{p}_{K} = \vec{0})t \right] + F \exp\left[ -\Delta E_{K}(\vec{p}_{K})t \right] \Big),$$
(17)

$$R_{i}(\vec{p}_{K}) = C_{4i} \Big( 1 + G \exp\left[ -\Delta E_{B_{s}}(\vec{p}_{B_{s}} = \vec{0})(T - t) \right] + H \exp\left[ -\Delta E_{K}(\vec{p}_{K})t \right] \Big), \quad (18)$$

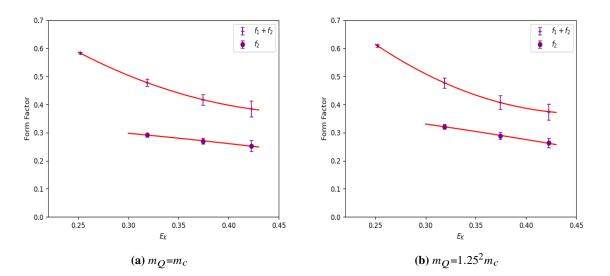
and two-point functions,  $C_2^K(t, \vec{p}_K)$  and  $C_2^{B_s}(t)$  to Eq. (8). The coefficients A, B, F, G and H are originated from the excited state contributions. The overall factors,  $C_{44}$  and  $C_{4i}$ , encode the ground state contribution and can be used to determine the form factors as

$$f_{\parallel}(E_K) = C_{44}\sqrt{2M_K C_{00}}, \quad f_{\perp}(E_K) = \frac{C_{4i}C_{44}\sqrt{2M_K C_{00}}}{p_K^i}.$$
 (19)

As in our study of  $B \to \pi \ell \nu$  [2], we convert  $f_{\parallel}$  and  $f_{\perp}$  to HQET motivated definition of form factors  $f_1$  and  $f_2$  as

$$f_1(E_K) + f_2(E_K) = \frac{f_{\parallel}(E_K)}{\sqrt{2}}, \quad f_2(E_K) = \frac{E_K f_{\perp}(E_K)}{\sqrt{2}}.$$
 (20)

In Figs. 4a and 4b, we plot these form factors as a function of  $E_K$ . The typical statistical accuracy is 7 % for  $f_1 + f_2$  and 8 % for  $f_2$ , which is better than the  $B \rightarrow \pi \ell \nu$  case.



**Figure 4:** Form factors  $f_1 + f_2$  (pluses) and  $f_2$  (circles) as a function of kaon energy  $E_K$ . The left and right panels show results at  $m_Q = m_c$  and  $1.25^2 m_c$ , respectively. The red lines are fit curves polynomial in  $E_K$ .

#### 6. Summary and Outlook

We report on JLQCD's on-going study of the  $B_s \to K\ell\nu$  decay with the Möbius domainwall bottom quarks. We present preliminary results at  $a^{-1} \sim 2.5$  GeV and  $M_{\pi} \sim 500$  MeV with bottom quark masses taken up to  $0.7a^{-1}$  in order to control discretization effects. The ground state saturation has been carefully confirmed by simulating five values of the source-sink separation and testing two correlator ratios to extract the form factors. The statistical accuracy is improved by averaging relevant correlators over four source timeslices, and turns out to be better than our previous study of  $B \to \pi \ell \nu$  using the same gauge ensemble. The extension of this study to pion masses down to  $M_{\pi} \gtrsim 230$  MeV and two larger lattice cutoffs  $a^{-1} \leq 4.5$  GeV is on-going.

#### Acknowledgement

We thank members of the JLQCD collaboration for fruitful discussions. This work used computational resources of supercomputer Fugaku provided by the RIKEN Center for Computational Science (Project IDs: hp220140 and hp230122), SX-Aurora TSUBASA at the High Energy Accelerator Research Organization (KEK) under its Particle, Nuclear and Astrophysics Simulation Program (Project ID: 2023-004), the FUJITSU Supercomputer PRIMEHPC FX1000 and FUJITSU Server PRIMERGY GX2570 (Wisteria/BEDECK-01) at the Information Technology Center, The University of Tokyo through MCRP (Project ID: Wo22i049). This work is supported in part by JSPS KAKENHI Grant Numbers JP21H01085 and JP22H00138.

## References

- [1] R.L. Workman et al. (Particle Data Group), Prog. Theor. Exp. Phys. 2022, 083C01 (2022).
- [2] B. Clquhoun, S. Hashimoto, T. Kaneko, and J. Koponen (JLQCD Collaboration), Phys. Rev. D 106, 054502 (2022).
- [3] G. Parisi, Phys. Rept. 103, 203 (1984).
- [4] G.P. Lepage, *The Analysis of Algorithms for Lattice Field Theory*, in Boulder ASI 1989:97-120 (1989), pp. 97–120, http://alice.cern.ch/format/showfull?sysnb=0117836
- [5] C. M. Bouchard, G. Peter Lepage, Christopher Monahan, Heechang Na, and Junko Shigemitsu, Phys. Rev. D 90, 054506 (2014).
- [6] J. M. Flynn, T. Izubuchi, T. Kawanai, C. Lehner, A. Soni, R. S. Van de Water, and O. Witzel (RBC and UKQCD Collaborations), Phys. Rev. D 91, 074510 (2015).
- [7] A. Bazavov *et al.* (Fermilab Lattice and MILC Collaborations), Phys. Rev. D 100, 034501 (2019).
- [8] F. Bahr, D. Banerjee, F. Bernardoni, M. Koren, H. Simma, and R. Sommer (Alpha Collaboration), Int. J. Mod. Phys. A 34 (2019) 1950166.
- [9] J. M. Flynn, R. C. Hill, A. Jüttner, A. Soni, J. T. Tsang, and O. Witzel (RBC/UKQCD), Phys. Rev. D 107, 114512 (2023).
- [10] R. Aaij et al.(LHCb), Phys. Rev. Lett. 126, 081804 (2021).
- [11] R. C. Brower, H. Neff, K Orginos, arXiv:1206.5214 [hep-lat].
- [12] M. Tomii, G. Cossu, B. Fahy, H. Fukaya, S. Hashimoto, T. Kaneko, and J. Noaki (JLQCD Collaboration), Phys. Rev. D 94, 054504 (2016).
- [13] S. Hashimoto, A. X. El-Khadra, A. S. Kronfeld, P. B. Mackenzie, S. M. Ryan, and J. N. Simone, Phys. Rev. D 61, 014502 (1999).