

Systematic Studies Of E0 Transitions In ^{54,56,58}Fe

Tomas K. Eriksen^{*,a}, Tibor Kibédi^a, Matthew W. Reed^a, Mitchell de Vries^a, Andrew E. Stuchbery^a, Aqeel Akber^a, Jackson Dowie^a, Lee J. Evitts^{b,c}, Adam B. Garnsworthy^b, Matthew Gerathy^a, Gregory J. Lane^a, Alan J. Mitchell^a, Sharmistha Mukhopadhyay^c, Thomas Palazzo^a, Erin E. Peters^c, Anthony Paul D. Ramirez^c, James Smallcombe^b, Tamás G. Tornyi^a, John L. Wood^d, and Steven W. Yates^c

^aDepartment of Nuclear Physics, Research School of Physics and Engineering, The Australian National University, Canberra, ACT 2601, Australia

^bTRIUMF, 4004 Wesbrook Mall, Vancouver, British Columbia V6T 2A3, Canada

^cDepartment of Physics, University of Surrey, Guildford GU2 7XH, United Kingdom

^dDepartments of Chemistry and Physics & Astronomy, University of Kentucky, Lexington, Kentucky 40506-0055, USA

^fSchool of Physics, Georgia Institute of Technology, Atlanta, Georgia 30332-0430, USA E-mail: Tomas.Eriksen@anu.edu.au

Doubly magic nuclei and their near neighbours serve as an ideal testing ground for the nuclear shell model, and, consequently, enable us to define effective nuclear interactions. Collective states in nuclei near ⁵⁶Ni can be attributed to multiparticle-multihole excitations from the $1f_{7/2}$ to the $2p_{3/2}$, $1f_{5/2}$ and $2p_{1/2}$ orbits across the N, Z = 28 shell gap. These features are usually associated with shape coexistence. Properties of excited 0^+ states, as well as E0 and E2 transition strengths are sensitive probes of the underlying nuclear structure. The aim of this work is to identify and characterize excited 0^+ states and corresponding E0 transitions in ^{54,56,58}Fe to search for shape coexistence around the N, Z = 28 shell closure. In order to obtain experimental information, E0 transitions between the lowest excited 0^+ states and ground states were measured for the stable even-even iron isotopes using the superconducting electron spectrometer ,"Super-e", at the Australian National University. Additional information on angular distributions, angular correlations, and $\gamma - \gamma$ coincidences was obtained with the CAESAR detector array (at ANU) under the same experimental conditions. In order to deduce E0 strengths, the experimental data were evaluated with lifetime information from Doppler-shift attenuation measurements following inelastic neutron scattering, carried out at the University of Kentucky.

The 26th International Nuclear Physics Conference 11-16 September, 2016 Adelaide, Australia

*Speaker.

[©] Copyright owned by the author(s) under the terms of the Creative Commons Attribution-NonCommercial-NoDerivatives 4.0 International License (CC BY-NC-ND 4.0).

1. Shape coexistence and E0 transitions

Shape coexistence is related to multiparticle-multihole (*mp-mh*) excitations across nuclear shell gaps, causing deformation of the nuclear distribution. Shape coexistence is now believed to occur all over the nuclear chart, but is more prominent around closed major shells where the energy gaps are greater. In a deformed nuclear potential, the single-particle energy is lowered for certain orbitals and raised for others. The type and degree of deformation determine how the shell structure is altered. The attractive neutron-proton interaction drives deformation and compensates for the relatively large energy for the excitation to occur in the spherical frame. This lowers the observed energy of the final state and these types of excitations may thus become energetically favourable, particularly around large energy gaps. Further, multinucleon excitations generally couple to spin zero, and low-lying excited 0^+ states are associated with shape coexistence. Shape-coexisting states studied from single-particle and collective points of view are likely to lead towards a unified description, and a better understanding of nuclear interactions. Readers are referred to a detailed review on shape coexistence in Ref. [1]. It is natural that the mean-square radius of a nucleus changes when its intrinsic shape is altered following an excitation (or de-excitation). Electric monopole transitions are directly related to changes in the mean-square charge radius, i.e., the E0 strength is defined by the difference in mean-square charge radii between the initial and final configurations. Hence, large E0 strengths indicate large differences in the mean-square radii, and are useful probes of shape coexistence. However, the electric monopole strength also depends on the mixing of the two shape-coexisting configurations [2]. This means that even with a large difference in mean-square radii between two configurations, the E0 strength could be vanishingly small due to weak mixing. It is therefore important to note that while large E0 strengths indicate shape coexistence, small E0 strengths do not contradict its occurrence.

2. Experiments

The electric monopole transitions were measured with the superconducting electron spectrometer, "Super-e" [3], at the Heavy Ion Accelerator Facility at the Australian National University (ANU). Both conversion electrons and electron-positron pairs were measured. The setup consists of a 2.1-T superconducting solenoid, an axially-symmetric baffle system, and a six-fold 9-mm thick

Si(Li) detector array at the end. The baffle system shields the detector against γ rays, but allows for transport of emitted conversion electrons and e^-e^+ pairs by the magnetic field. The spectrometer is illustrated in Fig. 1. Particles reaching the detector are confined within a momentum window, defined by the magnetic field, particle energy and characteristics of the baffle system, i.e., the measured energy range is defined by the magnetic field. The momentum window increases with energy, and the relative detec-

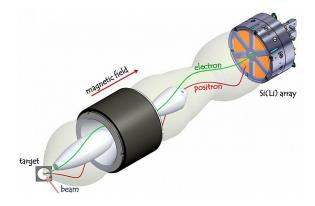


Figure 1: Illustration of the "Super-e" spectrometer.

tion efficiency follows likewise. Figure 2 shows the calculated single-electron detection efficiency along with a ¹⁷⁰Lu source measurement. The relative pair detection efficiencies depend on the

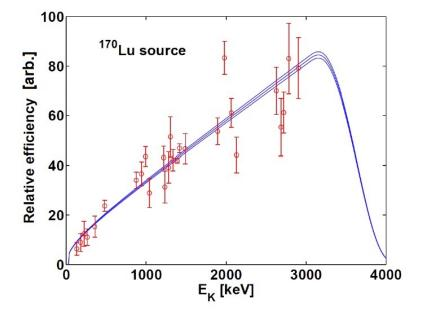


Figure 2: Calculated single electron efficiency (solid line) and a ¹⁷⁰Lu source measurement (data points).

separation angle, θ_s , and the energy distribution of the pair, given in terms of positron energy, E_{e^+} . The pair efficiencies were evaluated with Monte Carlo simulations, which took into account the double-differential pair-emission probabilities (θ_s , E_{e^+}), the transmission of the spectrometer, and the geometry of the detector array. The double-differential probabilities were calculated within the Born approximation with a Coulomb correction [4, 5, 6, 7]. The total absolute efficiency of the setup is 3% of 4π for single-electron events, and the detector array fully stops electrons/positrons up to a kinetic energy of 3.5 MeV.

The excited states of ^{54,56,58}Fe were populated using (p, p') scattering at beam energies of 6.9 MeV (⁵⁴Fe), 6.7 MeV (⁵⁶Fe) and 7.0 MeV (⁵⁸Fe). The ~1 mg/cm² target foils were positioned at 45° relative to the beam direction, to optimize the production rate and emission towards the spectrometer, which was mounted perpendicular to the beam line. In addition to the spectrometer setup, a HPGe detector located ~1.5 m from the target was used for monitoring γ rays. The magnetic field was controlled by a computer, and a Hall probe was used for monitoring it. Sampling time was determined from the integrated beam current in the beam dump. The events were sorted offline, and the spectra were deduced with gates on the momentum window.

In addition to the conversion electron and pair measurements, angular distributions, angular correlations, and $\gamma - \gamma$ coincidences were obtained with the CAESAR array, also at ANU. The CAESAR array consists of nine Compton-suppressed and two unsuppressed HPGe detectors, the latter optimised for low-energy γ rays and X rays. In this experiment, eight of the nine Compton-suppressed detectors were in operation.

The necessary lifetime information was obtained from Doppler-shift attenuation measure-

ments following inelastic neutron scattering (DSAM-INS) [8], carried out at the University of Kentucky. These lifetimes were used to deduce monopole strengths of the measured *E*0 transitions.

3. Results

This work is focused on the first excited 0^+ states of 54,56,58 Fe. In the case of 54 Fe, which has a relatively clean energy spectrum (Fig. 3), the *E*0 transition from the second excited 0^+ state to the ground state was also measured. This is the first observation of this transition to our knowledge. All three iron isotopes in question have the 2_1^+ state located between the 0_2^+ state and the 0_1^+

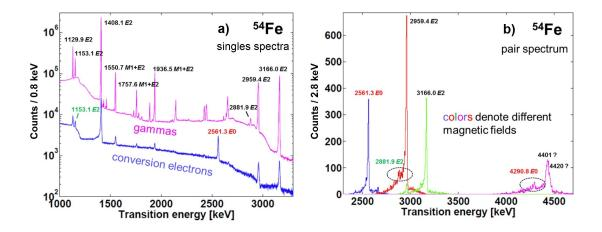


Figure 3: Measured energy spectra for ⁵⁴Fe. Panel a) shows γ -ray and singles e⁻ spectra, and panel b) shows the pair spectrum.

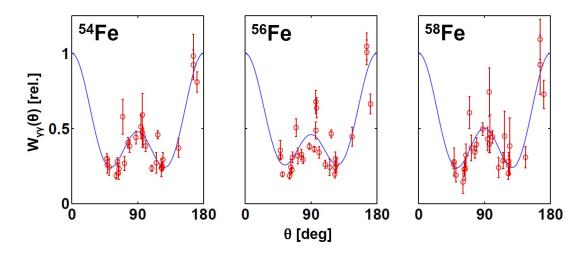


Figure 4: Angular correlations for the $0^+_2 \rightarrow 2^+_1 \rightarrow 0^+_1$ cascade in the three iron isotopes.

ground state, hence $0^+_2 \rightarrow 2^+_1 E2$ transitions were available for the analysis. Figure 4 shows angular

correlations from CAESAR for the $0_2^+ \rightarrow 2_1^+ \rightarrow 0_1^+$ transitions in the three isotopes. The angular correlations were fitted with the following formula

$$W_{\gamma\gamma}(\theta) = N\left(1 + a_2 \cos^2(\theta) + a_4 \cos^4(\theta)\right) , \qquad (3.1)$$

where a_2 and a_4 are fit parameters, and N is a scaling factor. The fit coefficients tabulated in Tab. 1 agree well with $a_2 = -3$ and $a_4 = 4$ corresponding to a $0^+ \rightarrow 2^+ \rightarrow 0^+$ cascade, and support that the states of interest are indeed of 0^+ nature.

Nucleus	a_2	a_4
⁵⁴ Fe	-2.8(6)	3.9(7)
⁵⁶ Fe	-2.6(9)	3.7(10)
⁵⁸ Fe	-2.8(8)	3.8(9)

Table 1: Fit coefficients for the angular correlations in Fig. 4.

Since the decays of the first excited 0^+ states have E2 components, the E0 strengths could be deduced from the E2 intensities and their partial lifetimes $\tau(E2)$. First of all, the monopole strength is defined as

$$\rho^2(E0) = \left| \frac{\left\langle f \left| \hat{T}(E0) \right| i \right\rangle}{eR^2} \right|^2 , \qquad (3.2)$$

where $\hat{T}(E0)$ is the electric monopole operator, *e* the unit of electric charge, and *R* the nuclear radius. The *E*0 transition rate W(E0) is given by

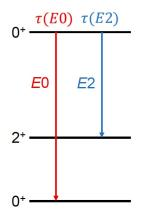
$$W(E0) = \frac{1}{\tau(E0)} = \rho^2(E0) \cdot \Omega_{\text{tot}} , \qquad (3.3)$$

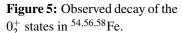
where Ω_{tot} is the sum of the electronic factors [9], which describe the atomic properties. All the nuclear properties are contained in the monopole strength $\rho^2(E0)$. The ratio of the *E*0 and *E*2 intensities (in terms of K-shell electrons)

$$q_K^2 = \frac{I_K(E0)}{I_K(E2)} , \qquad (3.4)$$

can be combined with the theoretical conversion coefficient, $\alpha_K = I_K/I_\gamma$, and electronic factor, Ω_K , as well as the partial *E*2 lifetime, $\tau(E2) = W_\gamma(E2)^{-1}$, to deduce the monopole strength

$$\rho^2(E0) = q_K^2 \cdot \frac{\alpha_K(E2)}{\Omega_K(E0)} \cdot W_{\gamma}(E2) . \qquad (3.5)$$





The calculations were performed with conversion coefficients and electronic factors obtained from BrICC [10]. In the preliminary analysis, we deduced a much larger monopole strength in ⁵⁴Fe, $\rho^2(E0) \times 10^3 \sim 90$, than in the other isotopes, which were in the range $\rho^2(E0) \times 10^3 \sim 1-10$. Shape coexistence seems to occur in ⁵⁴Fe, which has a closed N = 28 shell. The reduction in strength in ^{56,58}Fe might indicate that the filling of the next neutron shell inhibits *mp-mh* excitations

because they become less favourable. If this is the case, *mp-mh* neutron excitations seem to be likely candidates for the shape coexistence in ⁵⁴Fe. However, the weak *E*0 strengths in ^{56,58}Fe might also be caused by weak configuration mixing and should be studied further. There is also reasonably good agreement between the two *E*0 strengths deduced for ⁵⁴Fe, both $\rho^2(E0) \times 10^3 \sim 90$, and there was no observed transition between the second and first excited 0⁺ states. This indicates that these states have the same or similar deformation. Further interpretation of the results is currently ongoing. Very little experimental data are available regarding *E*0 transitions around the *N*,*Z* = 28 shell closures, and further measurements would be very important in the campaign to characterize shape coexistence in this region. Further lifetime measurements to complement *E*0 information in this region would also be of high value.

Acknowledgments

The project was supported by the Australian Research Council Discovery Grant DP140102986, and by the US National Science Foundation under Grant No. PHY-1606840.

References

- [1] K. Heyde, and J.L. Wood, Rev. Mod. Phys. 83 (2011) 1467.
- [2] J.L. Wood et al., Nucl. Phys. A651 (1999) 323.
- [3] T. Kibédi, G.D. Dracoulis, and A.P. Byrne, Nucl. Instr. and Meth. in Phys. Res. A294 (1990) 523.
- [4] J.R. Oppenheimer, Phys. Rev. 60 (1941) 164.
- [5] D.H. Wilkinson, Nucl. Phys. A133 (1969) 1.
- [6] M.E. Rose, Phys. Rev. 76 (1949) 678.
- [7] P. Schlüter, G. Soff, and W. Greiner, Phys. Rep. 75 (1981) 327.
- [8] T. Belgya, G. Molnár, and S.W. Yates, Nucl. Phys. A607 (1996) 43.
- [9] E.L. Church, and J. Weneser, Phys. Rev. 103 (1956) 1035.
- [10] T. Kibédi, T.W. Burrows, M.B. Trzhaskovskaya, P.M. Davidson, and C.W. Nestor Jr., Nucl. Instr. and Meth. A589 (2008) 202.
- [11] H.H. Bolotin, A.E. Stuchbery, K. Amos, and I. Morrison, Nucl. Phys. A311 (1978) 75.